Climate Change, Zoonoses, & Animal Agriculture

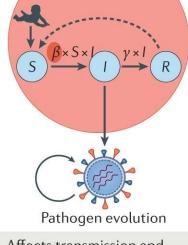
VERMONT LAW SCHOOL

ANIMAL LAW SYMPOSIUM 2022

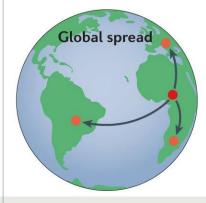
PANEL 1: CLIMATE CONTINGENCIES AND FARMED ANIMALS: BUILDING RESILENCE

Climate Change & Disease





Disease dynamics



Climatic change

Health care

Urbanization

Ageing

Drives range shifts for reservoir species

Affects transmission and susceptibility

Affects the geographical range of vectors

Technological change

Transportation

Improved global surveillance

Vaccination affects dynamics

Air transit and high-speed rail affect pace and range of spread Improved care reduces burden

Review Article | Published: 13 October 2021

Infectious disease in an era of global change

Rachel E. Baker , Ayesha S. Mahmud, Ian F. Miller, Malavika Rajeev, Fidisoa Rasambainarivo, Benjamin L. Rice, Saki Takahashi, Andrew J. Tatem, Caroline E. Wagner, Lin-Fa Wang, Amy Wesolowski & C. Jessica E. Metcalf

Nature Reviews Microbiology 20, 193–205 (2022) Cite this article

Demographic change

Population growth and land use

Damanda an anasias

Increased contact with

Depends on species

reservoir species

Imunosenescence affects spillover risk

Population numbers affect evolution, birth rates affect dynamics

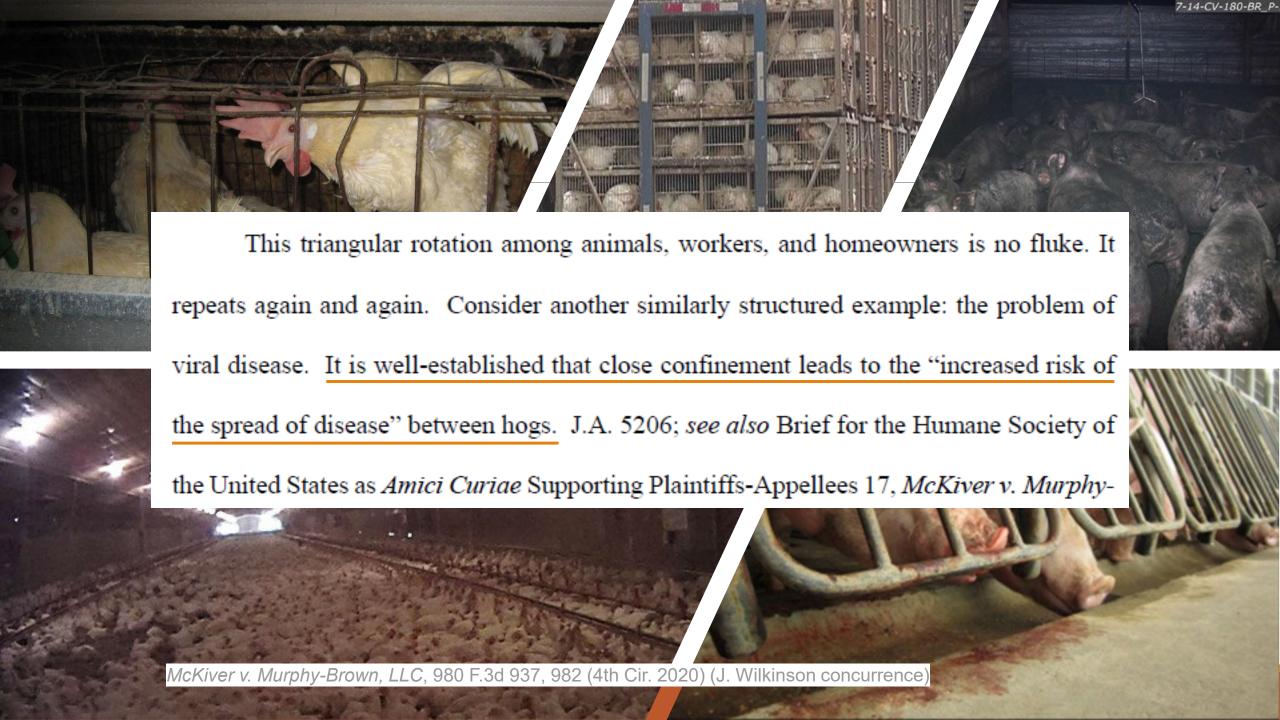
Density affects contact rate

Ageing population increases transmission

Larger population travelling

Urban population more connected

Possible larger burden



Avian Influenza



- Avian influenza (AI or bird flu) is a viral respiratory disease that infects all avian species and can also infect pigs and humans
- Common disease but frequently changes
- Highly infectious and potentially fatal virus
- Based on the severity of illness, the disease is classified as either high or low pathogenicity avian influenza (HPAI/LPAI)

Mitigation

Lower stocking density reduces the risk of the incubation and spread of disease

<u>Issue</u>: One commenter suggested APHIS should reduce the number of birds allowed in poultry houses.

In terms of saving resources and

Response: The commenter suggested including an alternative where APHIS agreements protecting human and animal health with farmers require reductions in the number of birds per house, theoretically decreasing the potential for HPAT inocurum spread by ventilation systems. APHIS and the poultry industry agree that the augset of an error of the antique of the poultry production is highly concentrated and networked poultry industry is reconsidering the construction of highly concentrated and networked poultry production complexes. While aphils is not going to adopt this type of governmental Animal Health (OIE) restriction at this time, APHIS will encourage farmers to consider reducing the number of birds in poultry houses as part their best management practices.



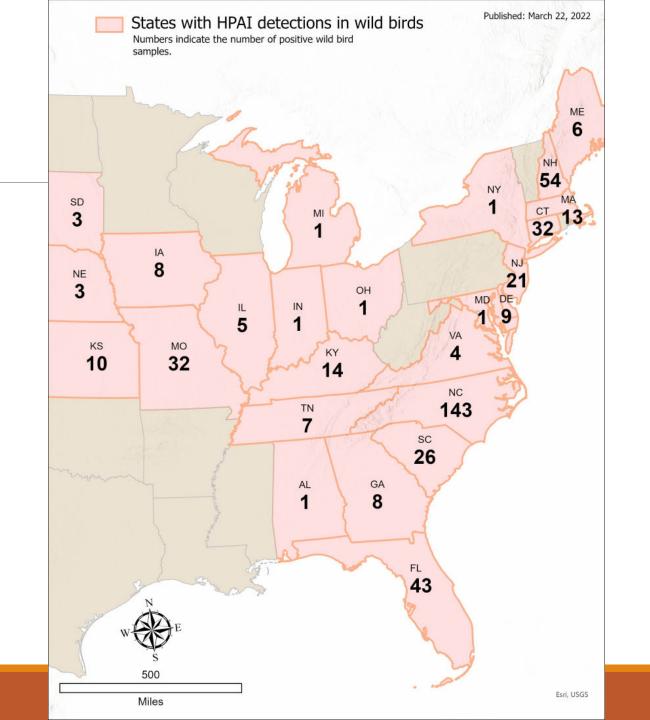
Successful Farming

SECOND BIRD FLU OUTBREAK IN MISSOURI In two days

By Chuck Abbott 3/11/2022

"Another day, another state confirms HPAI presence"

https://www.meatingplace.com/Industry/ News/Details/103797





2022 Detections of Highly Pathogenic Avian Influenza in Wild Birds

Last Modified: Mar 9, 2022





2022 Confirmations of Highly Pathogenic Avian Influenza in Commercial and Backyard Flocks

Last Modified: Mar 10, 2022





State	County	Date Confirmed	Flock Type	Flock Size
Missouri	Lawrence	3/9/2022	Commercial Turkeys	37,770
Maryland	Queen Anne's	3/8/2022	Commercial Broiler Chickens	150,000
Delaware	New Castle	3/8/2022	Commercial Pullet Chickens	265,000
Missouri	Jasper	3/8/2022	Commercial Turkeys	28,525
lowa	Buena Vista	3/6/2022	Commercial Turkeys	49,816
South Dakota	Charles Mix	3/5/2022	Commercial Mixed Species	47,330
Missouri	Stoddard	3/4/2022	Commercial Broiler Chickens	360,000
Maryland	Cecil	3/4/2022	Commercial Layer Chickens	496,272
Missouri	Bates	3/4/2022	Backyard Mixed Species (non- poultry)	44
Indiana	Dubois	3/2/2022	Commercial Turkeys	16,494



Highly Pathogenic Avian Influenza A Guide To Help You Understand the Response Process

Detect

You see unusual signs of illness or sudden deaths in your flock. You can report it to your private veterinarian or a State or USDA veterinarian. Samples are taken and tested. You find out your flock is positive for HPAL

Ouarantine

USDA and State personnel come to your farm. We assign you a case manager, who will be your main point of contact onsite, answer your questions, and guide you through the needed paperwork. We will also place your operation under quarantine, meaning only authorized workers are allowed in and out, and movement restrictions for poultry, poultry products, and equipment go into effect. We contact neighboring poultry farms and start testing their birds to see if they've been affected too.

Appraise

We work with you to create a flock inventory. This lists how many birds you have, what species they are, their age, and other key details. USDA will compensate for birds that must be destroyed using species-specific calculators.

Depopulate

Infected flocks are depopulated as quickly as possible-ideally within 24 hours of the first HPAI detectionto get rid of the virus.

Compensate

Affected producers and growers must certify that a biosecurity plan was in place prior to an HPAI detection. Split payments can be provided between the owner and contract grower. You receive your first indemnity payment early on in the response process. We also pay you a standard amount for virus elimination activities (cleanup work).

Manage Disposal

USDA will help you dispose of the dead birds safely. Disposal methods include composting. burial, incineration, rendering, or landfilling. The options you'll have depend on several things: what type of farm you have, the specific conditions there. State and local laws, and what you prefer.

Eliminate Virus

The next step is to wipe out all traces of the virus at your property. To kill the virus, thoroughly dean and disinfect the barn, equipment, and all affected areas of your farm. You can do this work yourself or hire contractors to handle it

Test

As soon as you're ready, let your case manager know you're finished with cleanup. Your site must then stay empty for at least 21 days. During this time, we'll return to collect and test environmental samples. We need to confirm that your property is completely virus-free.

Restock

Once USDA and the State both approve. you can restock your facilities and start production again. State officials will release your farm from quarantine after all required testing and waiting periods are done.

Maintain **Biosecurity**

After restocking, you'll need to continue maintaining the highest biosecurity standards to keep the virus from coming back. For biosecurity tips, go to www.aphis.usda.gov/publications and download the factsheet "Prevent Avian Influenza at Your Farm."







"Depopulation"

(Euphemistic term for mass killing)

Ventilation Shutdown

Water-based Foam

Other Methods

- Gassing
- Poisoning
- Blunt force trauma

Compensate

Affected producers and growers must certify that a biosecurity plan was in place prior to an HPAI detection. Split payments can be provided between the owner and contract grower. You receive your first indemnity payment early on in the response process. We also pay you a standard amount for virus elimination activities deanup work).

Birds are destroyed usually within 24–48 hours of detecting the disease. USDA pays for birds that must be destroyed.



https://www.aphis.usda.gov/publications/animal_health/20 15/poster-hpai-guide-to-understanding-the-process.pdf

Disposal

(Discarding of carcasses)

Unlined Burial

Open-air Incineration

Other Methods

- Composting
- Grinding






Restock

Once USDA and the State both approve, you can restock your facilities and start production again. State officials will release your farm from quarantine after all required testing and waiting periods are done.

HSUS, et al., v. USDA, et al., No. 2:20-cv-03258 (CDCA 2020)

A Litigation Strategy to Improve Animal Conditions on the Farm and Mitigate the Spread of Disease





A Humane World

Kitty Block's Blog

About Kitty

Categories *

Archives

ontact

Subscribe

HSUS sues USDA over policies that risk future pandemics

🗏 April 8, 2020 📁 3 Comments



Today the Humane Society of the United States <u>filed a federal lawsuit</u> challenging the response plan for Highly Pathogenic Avian Influenza (or "bird flu") of the United States Department of Agriculture. The response plan, produced by the Animal Plant Health Inspection Service, is shortsighted and dangerous.

For years, the HSUS has been <u>warning</u> USDA and the factory farm industry of the imminent threat of a pandemic resulting from zoonotic pathogens — diseases transmitted from animals to humans—that are closely associated with the intensive confinement of animals.

Influenza spreads within factory farms directly from animal to animal or by way of workers, flies, manure, and rodents. When thousands of animals are tightly confined it creates a recipe for disaster, in which potential pathogens can recombine and generate viral forms with the ability to infect people.

Litigation Strategy

Challenge USDA's HPAI Response Plan as violating National Environmental Policy Act (NEPA) under the Administrative Procedures Act (APA)



NEPA

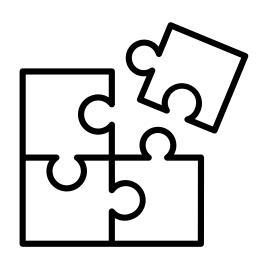
Mandates government examine major federal actions that significantly affect the quality of the human environment and evaluate alternatives that would cause less adverse environmental impacts

APA

Final federal actions must be:

- made in accordance with law
- reasoned / supported by the facts
- not arbitrary and capricious

Case Components



Environmental

Impacts

Environmental

Justice

Alternative


Approaches

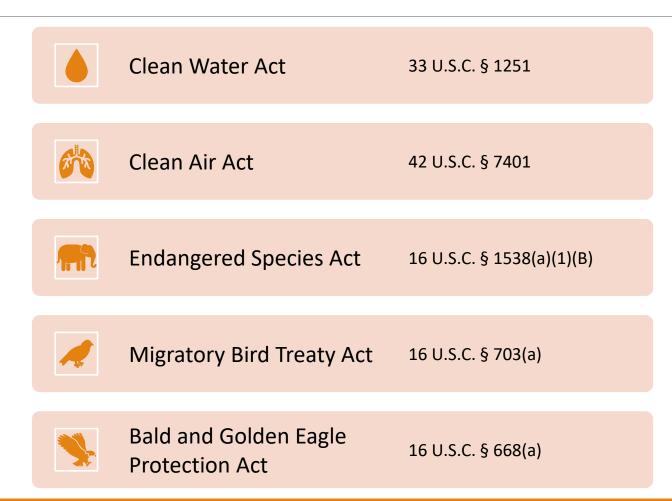
Mitigation

Measures

Environmental Impacts

NEPA Regulation: 40 C.F.R. § 1508.27(b)





Environmental Justice

Exec. Order No. 12898. Identify and address "disproportionately

high and adverse human health or environmental

It is well-established—almost to the point of judicial notice—that environmental


harms are visited disproportionately upon the dispossessed—here on minority populations

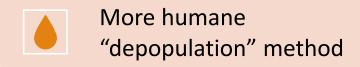
and poor communities. See Brief of the North Carolina Environmental Justice Network

McKiver v. Murphy-Brown, LLC, 980 F.3d 937, 982 (4th Cir. 2020) (J. Wilkinson concurrence)

Alternative Approaches

NEPA Requirement: 42 U.S.C. § 4332(2)(C)





Nitrogen-filled foam



Environmentally safer disposal methods



Condition indemnification on cage-free, low stocking density adaptations

Case Status

HSUS, et al., v. USDA, et al., No. 2:20-cv-03258 (CDCA 2020)



Central District of California

Motion to Dismiss: Denied

Gov't argued Ps' lack standing (injury, causation, redressability)

Continued pending settlement talks



Questions?

Laura Fox (JD/MELP '13)

lfox@vermontlaw.edu

ENV5336: Climate Change, Extinction, & Adaptation